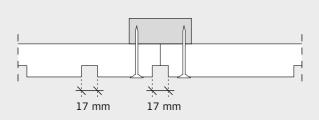
INSTALLATION INSTRUCTIONS



Troldtekt® tiles, installed with screws

These instructions apply to the installation of Troldtekt $^{\circ}$ tiles with screws on wood battens or steel profile system. If you install Troldtekt $^{\circ}$ on wood battens, the battens should be min. 22 x 95 mm. You can download installation instructions for the Troldtekt $^{\circ}$ C60 profile system or wood battens from www.troldtekt.com.

PROFILE DRAWING (INDEPENDENT OF SUSPENSION)



INSTALLATION (PLEASE READ THE FULL INSTRUCTIONS BEFORE STARTING WORK)

- 1: Start by installing a complete row of Troldtekt panels along the centre line of the room.
 Then continue along both sides. It is important that the panels are butted tightly up against one another during installation.
- 2: Fix the panels using Troldtekt screws spaced 25/20 mm from the edges as shown in the illustrations below: 25 mm for wood battens, 20 mm for C60 steel profiles. Be careful not to overdrive the screws and so

cause an indentation in the panel.

The screws should be screwed into the main surface of the panel (**Fig. 1**) – not into the bottom of the grooves (**Fig. 2**).

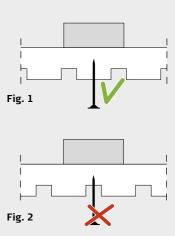
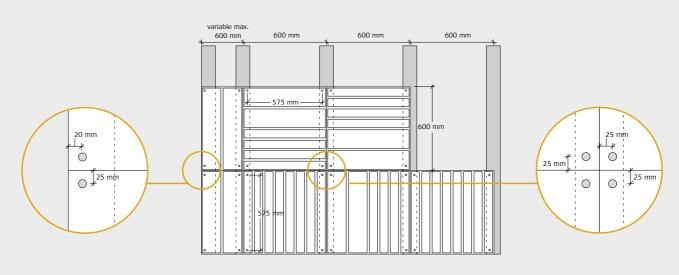


ILLUSTRATION - INSTALLATION



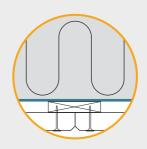


VAPOUR BARRIER


If you need to install a vapour barrier, we recommend using polyethylene plastic sheeting. The vapour barrier must be placed above the wood battens, i.e. between the battens and the foot of the rafters.

Install the vapour barrier so it is well-stretched and sits tightly against the insulation.


Please refer to the manufacturer's instructions.




TROLDTEKT® TILES VARIANTS




Troldtekt® tiles 4 + 4




Troldtekt® tiles 2 + 4



Troldtekt® tiles 2 + 2



Troldtekt® tiles 1 + 2



Troldtekt® tiles 1 + 1

TROLDTEKT® SCREWS

Panel thickness (mm)	Panel length (mm)	Screw dimension (mm)	No. of screws (per panel)	Max. span (mm)
35	600	4.2 x 45 / 4.2 x 55 / 4.2 x 50	6	600

Troldtekt structure screw for wood and steel, PH2

4.2x45 mm / 4.2x55 mm

Troldtekt structure screw for steel, PH2

4 2v50 mm

A LINIHA THE